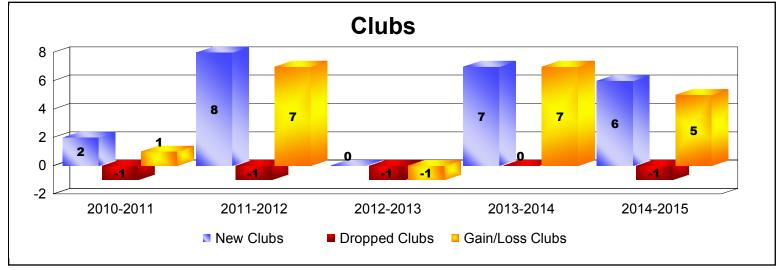
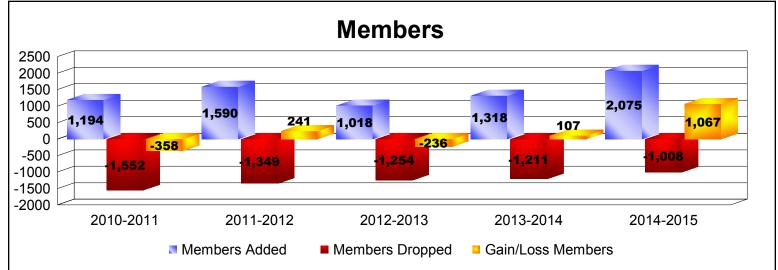
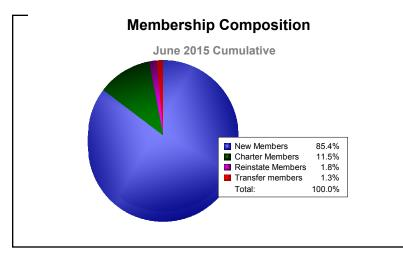
District 355 A

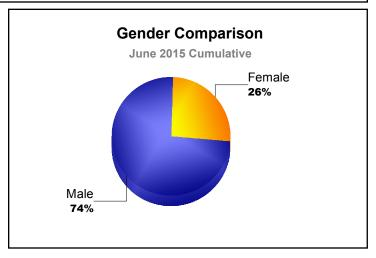
As of June 2015 Cumulative

Year	New Clubs	Dropped Clubs	Gain/ Loss Clubs	New Members	Charter Members	Reinstate Members	Transfer Members	Total Member Added	Total Members Dropped	Gain/ Loss Members
2010-2011	2	-1	1	1058	72	34	30	1194	-1552	-358
2011-2012	8	-1	7	1203	326	28	33	1590	-1349	241
2012-2013	0	-1	-1	964	3	35	16	1018	-1254	-236
2013-2014	7	0	7	986	276	40	16	1318	-1211	107
2014-2015	6	-1	5	1772	238	37	28	2075	-1008	1067
Average	5	-1	4	1197	183	35	25	1439	-1275	164









MBR0065 Page 1 of 1 7/23/2015 9:10:14AM